

## **BIONIQ ROUND SEMI ADJUSTABLE TRIMLESS**

### A35200base number Temperature (Diamond)

1.To build a product code in our configurator select the specify button on the base model # product page

2. To build a manual product code on this datasheet choose from the options listed below in blue font and add the suffix to the base model #

### **GENERAL**

Series: Bioniq	
Subseries: Bioniq Round Semi Adjustable	
Brand: Prolicht	
Division: Architectural	
Mounting Type: Trimless	
Mounting Location: Ceiling	
Subcategory: Downlight	

Subcategory: Downlight	
PHYSICAL	
Shape: Round	
Diameter (mm): 107	
Diameter (in): 4 $\frac{3}{16}$	
Height (mm): 112	
Height (in): $4\frac{7}{16}$	
Ceiling Thickness (mm): 10 / 12.5 / 15 / 25	
Ceiling Thickness (in): 3/8 or 1/2 or 9/16 or 1	
Min. Recessing Depth (mm): 130	
Min. Recessing Depth (in): 5 1/8	
Light Distribution: Adjustable / Downlight	
Weight (kg): 0.621	
Weight (lbs): 1.37	
Fixture Finish: SSP / RKV/ / CWI / CPV / HAR / LAG / LIET / ITA / PLIA / PLIA	D /

Fixture Finish: SSR / BKV / CWI / CRY / HAB / LAG / UFT / ITA / RUA / RUR /  $\verb|MIC/FTG/MYG/TWT/LOD/PUS/FRO/FUP/KIA/POP/BLS/SPG/|$ MEY / GOH / GUM / CHC / COM / ABZ / JAG / OBR / MOS / ROR

Fixture Material: Aluminum Die Cast Cut-out Measurements: 

■ 111mm / 4 3/8" Upon Request: Unique Ceiling Thickness

### **ELECTRICAL**

Lamp Type: LED (Zh	naga Standard)
Input Wattage (W):	15.5
Total Output Watta	ge (W): 14.5
Dimming: Tri-Mode and 0-10V Dimming	(Non-Dimming and Phase Dimming (120Vac only)
Driver Included: No	
Driver Location: Re	cessed Housing
Driver Type: Consta	ant Current - Universal

Driver Class: Class 2 Housing: See components Input Voltage (V): 120 - 277

Constant Current (MA): 500

### LED

Number of LEDs: 1

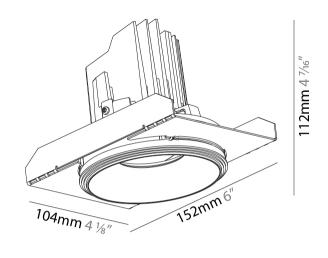
Color Temperature (°K): 2700 / 3000 / 3500 / 4000 Max. Delivered Lumen (lm): 940 / 980 / 1029 / 1050 Nominal Lumen (lm): 1386 / 1438 / 1511 / 1542 CRI: >90 CRI Efficiency (%): 87.9 / 88.4 / 87.9 Lamp Life (hrs): 50000 Upon Request: RGB-W Tunable White Special Color Temperature

### Special LED OPTICAL

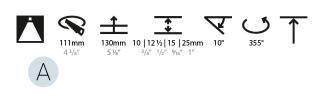
Reflector°: 20 / 40 / 60 Adjustability: Rotational 355°; Tilt 10° Upon Request: Special Beam Angles

PROJECT TYPE SPECIFIER QUANTITY DATE





Ø 107mm 4 3/16"



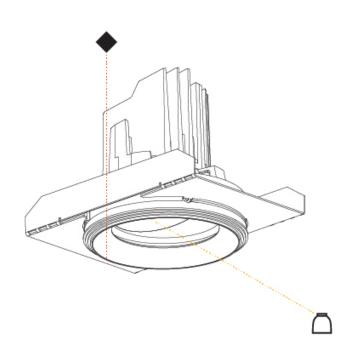
Page 1/6



# **BIONIQ ROUND SEMI ADJUSTABLE TRIMLESS**

A35200-

PROJECT	
TYPE	
SPECIFIER	
QUANTITY	
DATE	







## **BIONIQ ROUND SEMI ADJUSTABLE RECESSED**

A35293	-	-	-
base number	Color	Finishes	Reflector

Temperature (Diamond) Options

1.To build a product code in our configurator select the specify button on the base model # product page

2. To build a manual product code on this datasheet choose from the options listed below in blue font and add the suffix to the base model #

### GENERAL

Series: Bioniq Subseries: Bioniq Round Semi Adjustable Brand: Prolicht Division: Architectural Mounting Type: Recessed Mounting Location: Ceiling

Subcategory: Downlight **PHYSICAL** Shape: Round Diameter (mm): 107 Diameter (in): 4 1/16 Height (mm): 112 Height (in): 4 1/16 Ceiling Thickness (mm): 10 / 12.5 / 15 Ceiling Thickness (in): 3/8 or 1/2 or 9/16 Min. Recessing Depth (mm): 130 Min. Recessing Depth (in):  $5\frac{1}{8}$ Light Distribution: Adjustable / Downlight Weight (kg): 0.485 Weight (lbs): 1.07

Fixture Finish: SSR / BKV / CWI / CRY / HAB / LAG / UFT / ITA / RUA / RUR / MIC / FTG / MYG / TWT / LOD / PUS / FRO / FUP / KIA / POP / BLS / SPG / MEY / GOH / GUM / CHC / COM / ABZ / JAG / OBR / MOS / ROR

Fixture Material: Aluminum Die Cast Cut-out Measurements: 98mm / 3 7/8"

### **ELECTRICAL**

Lamp Type: LED (Zhaga Standard) Input Wattage (W): 15.5 Total Output Wattage (W): 13 Dimming: Tri-Mode (Non-Dimming and Phase Dimming (120Vac only) and 0-10V Dimming) Driver Included: No Driver Location: Recessed Housing Driver Type: Constant Current - Universal Driver Class: Class 2 Housing: See components Input Voltage (V): 120 - 277 Constant Current (MA): 500

Number of LEDs: 1

Color Temperature (°K): 2700 / 3000 / 3500 / 4000 Max. Delivered Lumen (lm): 940 / 980 / 1029 / 1050 Nominal Lumen (lm): 1386 / 1438 / 1511 / 1542 CRI: >90 CRI Lamp Life (hrs): 50000

### OPTICAL


Reflector°: 20 / 40 / 60

Adjustability: Rotational 355°; Tilt 10°

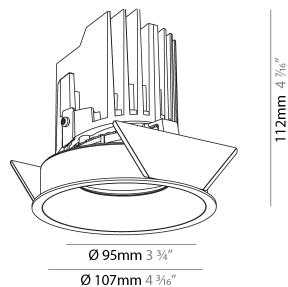
### RATINGS AND CERTIFICATIONS

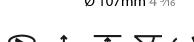
Certified By: Certified for North American Standards

IP rating: IP20

























# **BIONIQ ROUND SEMI ADJUSTABLE RECESSED**

A35293-

PROJECT		
TYPE		
SPECIFIER		
QUANTITY		
DATE		







## **BIONIQ**

PROJECT			
TYPE			
SPECIFIER			
QUANTITY			
DATE			

### **Fixture Finish**



Digital: Not all screens are calibrated the same, and therefore, colors will appear differently betwee Physical: When texture is involved, there will be variations in color, character and tone within a pro



and between product families.



# **BIONIQ**

## **LEGEND**

=	loor-mounted				
-	1001-Indulted	¥	pivotable	⊛	special LED (upon request) RGB, RGBW, tunable, gold+, meat+, art+, fashion+
/ w	vall and ceiling: recessed and surface mounted	S	rotating	0	warm dim / natural dimming LED
↑ ce	eiling-mounted and wall-mounted	Œ	illuminate tilted	0	rechargeable battery powered
$\rightarrow \parallel w$	vall-mounted	T	color of suspension cable	71400	fixture with natural vivid LED (upon request)
Y or	omni-directional light distribution	<b></b>	length of suspension cable	CRI	color rendering index
<b>∆</b> di	direct light distribution		reflector degree selection	(K)	color temperature
di	direct/indirect light distribution	s s	super spot	(X)	lumen (luminous flux)
in	ndirect light distribution	*	lens	(₹	efficacy (lumens per watt)
as	asymmetric light distribution	8	lens pack	UGR	Unified Glare Rating (UGR) range from 5-40
au	aura light distribution	0	shine ring	€	marine grade (AISI 316 stainless steel)
ℴ ro	ound wall or ceiling cut-out	$\odot$	integrated shine ring with diffuser	3	walk on
SC SC	quare wall or ceiling cut-out		free individual colors 01-29	<b>②</b>	drive on
ද්දි th	he supplied jig specifies the cutout dimensions	0	individual colors: 00 (free of charge), 01-25 (extra charge)	OSC	Dark Sky Compliance
d•≱ m	ninimum distance (meters) lamp - object	<b>♦</b>	luminaire part to be colored (F1)	Ġ	Americans with Disabilities Act (less than 4" off the wall located between 27"-84" from floor)
<u></u> re	ecessed depth	lack	luminaire part to be colored (F2)		lamp protected against explosion
<u></u> Се	eiling thickness in mm		luminaire part to be colored (F3)		blown glass using traditional methods by master glass blower
<b>1</b> ce	eiling thickness selection		luminaire part to be colored (F4)		acoustic material
== (s	dimmable DP (phase), DV (0-10V), DD (dali), DS step-dim)	•	luminaire part to be colored (F5)		protection class I, protection insulation
in cc	ncluded or excluded LED driver/transformer/ control gear		color of 3-circuit adaptor		protection class II, protection insulation
8 Se	separately switchable	$\odot$	indirect diffuser		ETL Certified to UL and CSA Standards
•ಿ″/ se	sensor	0	direct diffuser	։ (Մ) us	UL Certified to UL and CSA Standards
[ re	emote control	0	ball-proof (upon request)	<b>(B)</b>	CSA Certified to UL and CSA Standards
<b>J</b> av	available upon request	9	accessory	$\mathbf{Z}$	Certified for North American Standards

## **IP RATING**

IP20	protected against ingress of solid bodies greater than 12.5mm (finger)
IP33	protected against ingress of solid bodies greater than 2.5mm protected against sprays of water up to 60 degrees from the vertical (rain)
IP40	protected against ingress of solid bodies greater than 1mm (wire) no protection against the ingress of moisture
IP43	protected against ingress of solid bodies greater than 1mm (wire) protected against sprays of water up to 60 degrees from the vertical (rain)
IP44	protected against ingress of solid bodies greater than 1mm (wire) protected against water splashed from all directions
IP54	protected against limited ingress of dust (wet rooms/covered outdoor areas) protected against water splashed from all directions
IP65	protected against ingress of dust protected against jets of water
IP66	protected against ingress of dust protected against powerful jets of water or heavy seas
IP67	protected against ingress of dust protected against immersion of water between 15cm - 1m for 30 minutes
IP68	protected against ingress of dust protected against immersion of water under pressure for long periods

## **IK RATING**

above the surface)

IK02	above the surface)
IK03	protected against 0.35 joules impact (equivalent to 0.25kg mass dropped from 140mm above the surface)
IK04	protected against 0.5 joules impact (equivalent to 0.25kg mass dropped from 200mm above the surface)
IK05	protected against 0.7 joules impact (equivalent to 0.25kg mass dropped from 280mm above the surface)
IKO6	protected against 1 joules impact (equivalent to 0.25kg mass dropped from 400mm above the surface)
IK07	protected against 2 joules impact (equivalent to 0.5kg mass dropped from 400mm above the surface) $$
IKOB	protected against 5 joules impact (equivalent to 1.7kg mass dropped from 300mm above the surface)
IK09	protected against 10 joules impact (equivalent to 5.0kg mass dropped from 200mm above the surface)

protected against 20 joules impact (equivalent to 5.0kg mass dropped from 400mm above the surface)

protected against 0.14 joules impact (equivalent to 0.25kg mass dropped from 56mm

protected against 0.2 joules impact (equivalent to 0.25kg mass dropped from 80mm